
COMPARATIVE MARKET ANALYSIS

4 BROWNING BOULEVARD, BUDERIM, QLD 4556

PREPARED BY JAZ REALTY, 7 SAINT MARTINS TERRACE BUDERIM







Rebecca Vede & Christopher Leslie Pitman 4 Browning Boulevard Buderim, QLD, 4556

Dear Christopher,

RE: Property Appraisal

Thank you for your invitation to appraise your property and provide you with an idea as to what your property may be worth in today's market.

We have based this appraisal on current market conditions as well our extensive knowledge of the property market in the local area.

Should you have any questions relating to the information contained within this document, please feel free to contact me on the details below.

Thank you again for the opportunity to appraise your property and for considering the services of our office.


Kind regards, Jaz Hoy Principal Jaz Realty 0448 000 252

Jaz Realty 7 Saint Martins Terrace Buderim Email: jaz@jazrealty.com

Phone: 07 5476 7384



4 BROWNING BOULEVARD, BUDERIM, QLD 4556



Owner Details

Owner Name(s): REBECCA VEDE & CHRISTOPHER LESLIE PITMAN
Owner Address: 4 BROWNING BVD, BUDERIM QLD 4556

Phone(s): ***** ** 0240 (SHANNON) Owner Type: Owner Occupied

Property Details

Property Type: House - Freehold [Issuing]

RPD: L66 RP841408

 Valuation Amount: \$365,000 - Site Value on 30/06/2022
 Area:
 838 m²

 Valuation Amount: \$280,000 - Site Value on 30/06/2019
 Area \$/m2:
 \$510

Land Use: SINGLE UNIT DWELLING Water/Sewerage:

Zoning Limited Development (Landscape Residential) Zone Property ID: 1359399 / QLD268956
Council: SUNSHINE COAST (MAROOCHY) UBD Ref: UBD Ref: 078 M6

Features: Improvements: Dishwasher

Sales History

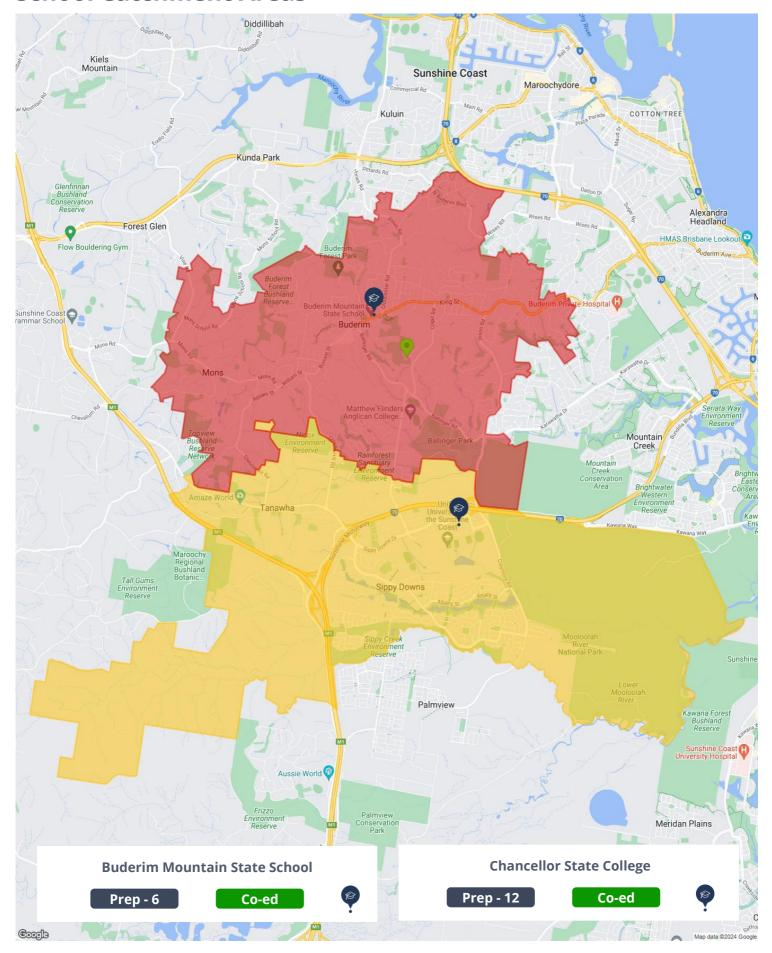
Sale Amount:	Sale Date:	Vendor:	Area:	Sale Type:	Related:
\$ 427,000	28/04/2015	SANDERSON; MARTIN	838 m²	Normal Sale	No
\$ 425,000	13/05/2014	CANTWELL	838 m²	Normal Sale	No
\$ 314,000	25/09/2004	DICKENS; DOWNES	838 m²	Normal Sale	No
\$ 154,000	04/07/2001	WHITTAKER; WHITTAKER	838 m²	Normal Sale	No

Prepared on 18/03/2024 by Jaz Realty. © Property Data Solutions Pty Ltd 2024 (pricefinder.com.au)

The materials are provided as an information source only. © The State of Queensland (Department of Natural Resources, Mines and Energy) March/2024. Based on or contains data provided by the State of Queensland (Department of Natural Resources, Mines and Energy) 2024. In consideration of the State permitting use of this data you acknowledge and agree that the State gives no warranty in relation to the data (including accuracy, reliability, completeness, currency or suitability) and accepts no liability (including without limitation, liability in negligence) for any loss, damage or costs (including consequential damage) relating to any use of the data. Data must not be used for direct marketing or be used in breach of the privacy laws; more information at www.propertydatacodeofconduct.com.au.



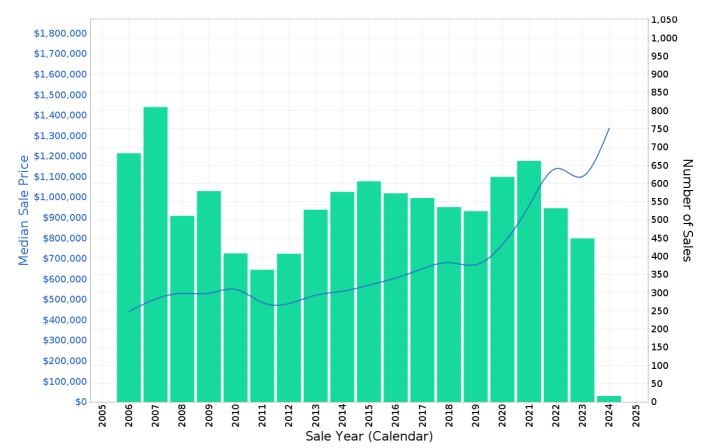
School Catchment Areas





Sales & Growth Chart (House)

Year	No. of Sales	Average	Median	Growth	Low	High
2006	683	\$ 500,997	\$ 441,000		\$ 168,000	\$ 3,300,000
2007	810	\$ 559,919	\$ 502,000	13.8 %	\$ 70,000	\$ 3,700,000
2008	511	\$ 587,282	\$ 530,000	5.6 %	\$ 310,000	\$ 2,200,000
2009	579	\$ 590,874	\$ 530,000		\$ 242,500	\$ 6,500,000
2010	408	\$ 604,364	\$ 549,500	3.7 %	\$ 199,000	\$ 2,350,000
2011	363	\$ 534,335	\$ 485,000	-11.7 %	\$ 270,000	\$ 1,750,000
2012	407	\$ 536,772	\$ 480,000	-1.0 %	\$ 141,000	\$ 2,200,000
2013	528	\$ 571,669	\$ 520,500	8.4 %	\$ 299,000	\$ 3,000,000
2014	577	\$ 591,753	\$ 540,000	3.7 %	\$ 250,000	\$ 2,300,000
2015	606	\$ 625,956	\$ 570,000	5.6 %	\$ 43,941	\$ 2,100,000
2016	573	\$ 659,673	\$ 605,000	6.1 %	\$ 259,000	\$ 3,035,000
2017	560	\$ 725,440	\$ 650,000	7.4 %	\$ 387,000	\$ 2,900,000
2018	535	\$ 746,780	\$ 680,000	4.6 %	\$ 430,000	\$ 2,100,000
2019	524	\$ 735,796	\$ 669,500	-1.5 %	\$ 360,000	\$ 2,130,000
2020	618	\$ 832,358	\$ 767,500	14.6 %	\$ 325,000	\$ 4,250,000
2021	662	\$ 1,130,337	\$ 959,000	25.0 %	\$ 430,000	\$ 17,100,000
2022	532	\$ 1,282,073	\$ 1,138,750	18.7 %	\$ 520,000	\$ 9,000,000
2023	449	\$ 1,251,938	\$ 1,100,000	-3.4 %	\$ 405,000	\$ 9,000,000
2024	16	\$ 1,349,344	\$ 1,335,000	21.4 %	\$ 770,000	\$ 2,325,000

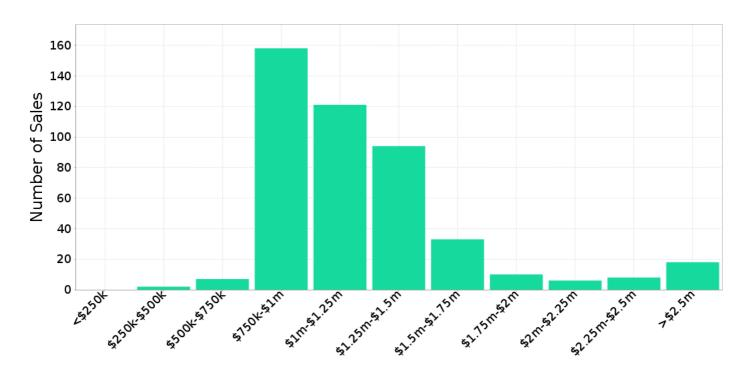


Prepared on 18/03/2024 by Jaz Realty. © Property Data Solutions Pty Ltd 2024 (pricefinder.com.au)

The materials are provided as an information source only. © The State of Queensland (Department of Natural Resources, Mines and Energy) March/2024. Based on or contains data provided by the State of Queensland (Department of Natural Resources, Mines and Energy) 2024. In consideration of the State permitting use of this data you acknowledge and agree that the State gives no warranty in relation to the data (including accuracy, reliability, completeness, currency or suitability) and accepts no liability (including without limitation, liability in negligence) for any loss, damage or costs (including consequential damage) relating to any use of the data. Data must not be used for direct marketing or be used in breach of the privacy laws; more information at www.propertydatacodeofconduct.com.au.

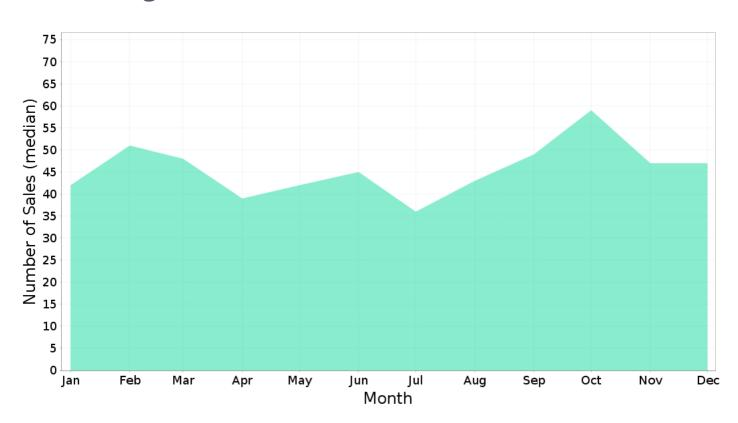


Price Segmentation



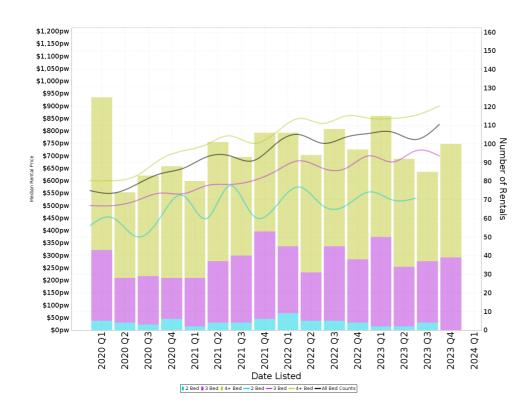
Price Range Segments

Peak Selling Periods





Median Weekly Rents (Houses)



Suburb Sale Price Growth

-3.4%

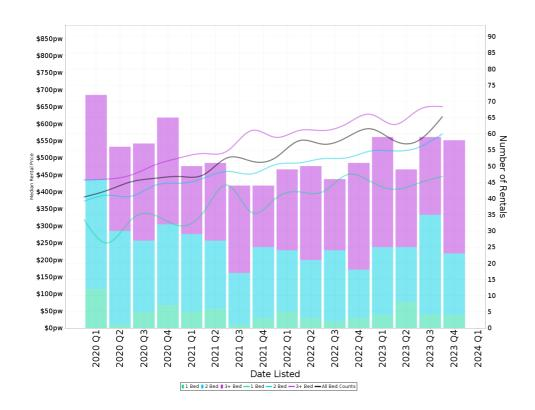
Current Median Price: \$1,100,000
Previous Median Price: \$1,138,750
Based on 981 registered House sales compared over
the last two rolling 12 month periods.

Suburb Rental Yield

+3.8%

Current Median Price: \$1,100,000 Current Median Rent: \$795 Based on 392 registered House rentals compared over the last 12 months.

Median Weekly Rents (Units)



Suburb Sale Price Growth

-1.6%

Current Median Price: \$600,000 Previous Median Price: \$610,000 Based on 561 registered Unit sales compared over the last two rolling 12 month periods.

Suburb Rental Yield

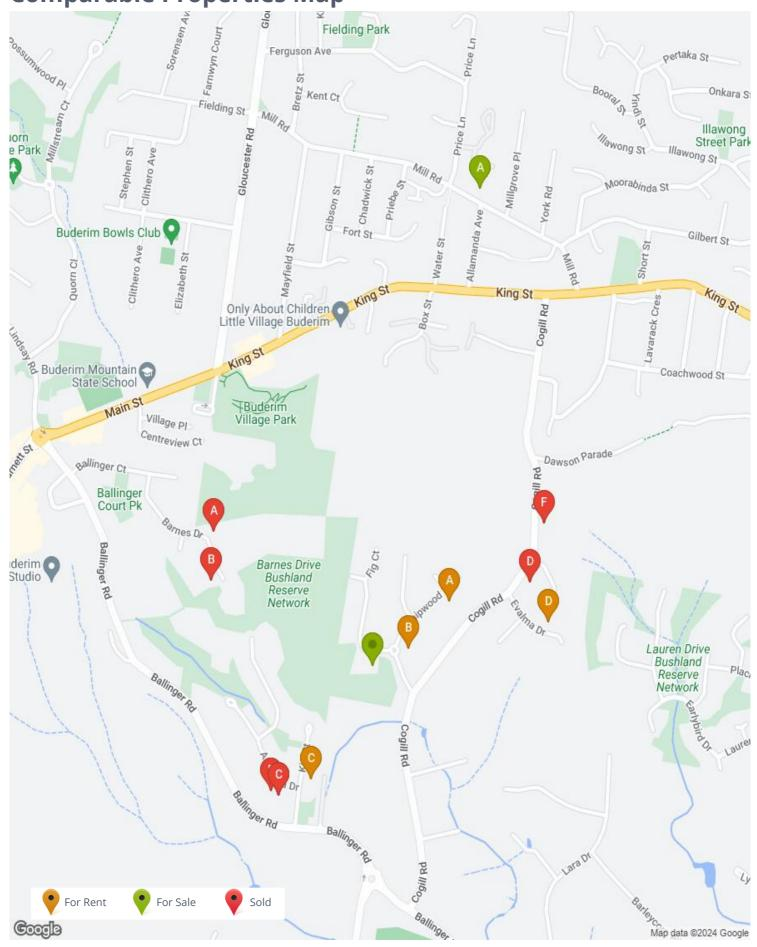
+5.0%

Current Median Price: \$600,000 Current Median Rent: \$580

Based on 225 registered Unit rentals compared over the last 12 months.



Comparable Properties Map





Nearby Comparable Rental Properties

There are 10 rental properties selected within the radius of 500.0m from the focus property. The lowest for rent price is \$650 and the highest for rent price is \$950.0m from the focus property. with a median rental price of \$750. Days listed ranges from 8 to 45 days with the average currently at 18 days for these selected properties.

25 TURNIPWOOD DR, BUDERIM 4556



Property Type: House Area: 830 m² RPD: L11 RP841410

UBD Ref: Sunshine Coast - 078 M5







Current Rent Price: \$670 Per Week First Rent Price: \$670 Per Week Month Listed: March 2024 Days on Market: 10 Days

Features: BUILT IN ROBES, IMPROVEMENTS: INTERNAL LAUNDRY, DISHWASHER



161 STRINYBARK RD, BUDERIM 4556



Property Type: House Area: RPD:

Features:

3 🖹 3





Current Rent Price: \$800 Per Week First Rent Price: \$800 Per Week Month Listed: February 2024 Days on Market: 27 Days

11 TURNIPWOOD DR, BUDERIM 4556



Property Type: House Area: 1,196 m² RPD: L4 RP841409

Features:

UBD Ref: Sunshine Coast - 078 M6







Current Rent Price: \$650 per week Includes First Rent Price: \$650 per week Includes Monthly

Month Listed: February 2024* (Rented)

Days on Market: 11 Days



3 KIRI CRT, BUDERIM 4556



Property Type: House Area: 700 m² RPD: L4 RP865212

UBD Ref: Sunshine Coast - 078 L7







Current Rent Price: \$650 First Rent Price: \$650

Month Listed: February 2024* (Rented)

Days on Market: 8 Days

Features: DECK, BUILT IN ROBES, IMPROVEMENTS: INTERNAL LAUNDRY, PETS ALLOWED



9 EVALMA DR, BUDERIM 4556



Property Type: House Area: 853 m² (175 m²) RPD: L32 RP146226

UBD Ref: Sunshine Coast - 078 N5







Current Rent Price: \$700 First Rent Price: \$700

Month Listed: January 2024* (Rented)

Days on Market: 15 Days

Features: DOUBLE STOREY, BRICK AND TILE, DECK, BUILT IN ROBES, MODERN KITCHEN, AIR CONDITIONED, SCENIC VIEWS, CLOSE TO SCHOOLS, CLOSE TO TRANSPORT,



Prepared on 18/03/2024 by Jaz Realty. © Property Data Solutions Pty Ltd 2024 (pricefinder.com.au)

The materials are provided as an information source only. © The State of Queensland (Department of Natural Resources, Mines and Energy) March/2024. Based on or contains data provided by the State of Queensland (Department of Natural Resources, Mines and Energy) 2024. In consideration of the State permitting use of this data you acknowledge and agree that the State gives no warranty in relation to the data (including accuracy, reliability, completeness, currency or suitability) and accepts no liability (including without limitation, liability in negligence) for any loss, damage or costs (including consequential damage) relating to any use of the data. Data must not be used for direct marketing or be used in breach of the privacy laws; more information at www.propertydatacodeofconduct.com.au.



8 ANDRIANA DR, BUDERIM 4556











Property Type: House Area: 874 m² (186 m²) RPD: L49 RP865212

Current Rent Price: \$850 per week First Rent Price: \$850 per week Month Listed: January 2024* (Rented)

Days on Market: 9 Days

Features: LOWSET, BRICK AND TILE, SOLAR PANELS, ENSUITE, GARAGE, BUILT IN ROBES, MODERN KITCHEN, AIR CONDITIONED, POOL, CLOSE TO SCHOOLS, CLOSE TO TRANSPORT,



24 PANORAMA RDGE, BUDERIM 4556



Property Type: House Area: RPD:

Features:

△ 3





Current Rent Price: \$940 per week First Rent Price: \$940 per week Month Listed: January 2024* (Rented)

Days on Market: 45 Days

7 KAMALA ST, BUDERIM 4556



Property Type: House Area: RPD:

Features:





Current Rent Price: \$750 First Rent Price: \$750

Month Listed: December 2023* (Rented)

Days on Market: 21 Days

7 KAMALA ST, BUDERIM 4556



Property Type: House

Area: RPD:

Features:



② 2



2

Current Rent Price: \$750 per week First Rent Price: \$750 per week

Month Listed: **December 2023* (Rented)**

Days on Market: 25 Days

4 QUAMBI ST, BUDERIM 4556



Property Type: House Area:

RPD:

Features:

₽3

Current Rent Price: \$950 per week First Rent Price: \$950 per week

Month Listed: December 2023* (Rented)

Days on Market: 17 Days

Prepared on 18/03/2024 by Jaz Realty. © Property Data Solutions Pty Ltd 2024 (pricefinder.com.au)

The materials are provided as an information source only. © The State of Queensland (Department of Natural Resources, Mines and Energy) March/2024. Based on or contains data provided by the State of Queensland (Department of Natural Resources, Mines and Energy) 2024. In consideration of the State permitting use of this data you acknowledge and agree that the State gives on warranty in relation to the data (including accuracy, reliability, completeness, currency or suitability) and accepts no liability (including without limitation, liability in negligence) for any loss, damage or costs (including consequential damage) relating to any use of the data. Data must not be used for direct marketing or be used in breach of the privacy laws; more information at www.propertydatacodeofconduct.com.au.



Nearby Comparable For Sale Properties

There are 5 properties selected within the radius of 500.0m from the focus property. The lowest for sale price is \$900,000 and the highest for sale price is \$1,700,000 with a median sale price of \$1,200,000. Days listed ranges from 3 to 92 days with the average currently at 54 days for these selected properties.

15A BESLEY ST, BUDERIM 4556









Property Type: House Area: 367 m² (176 m²)

Features:

Current List Price:From \$907.700 First List Price: From \$907.700

Date Listed: 19/02/2024 Days Listed: 29 Days

Listed Price Change:

114 KING ST, BUDERIM 4556









Property Type: House Area: 614 m² RPD.

Features:

Current List Price: Buyers Low \$1,000,000 (Under

First List Price: Buyers Low \$1,000,000

Date Listed: 12/01/2024 Days Listed: 67 Days

Listed Price Change:

23 QUAMBI PL, BUDERIM 4556









Property Type: House Area: 875 m² RPD:

Features:

Current List Price: Offers Over \$1,395,000 First List Price: Offers Over \$1,395,000

Date Listed: 15/03/2024 Days Listed: 3 Days

Listed Price Change:

59 MILL RD, BUDERIM 4556



Property Type: House Area: 701 m² (350 m²) RPD: L2 SP337362

Features:

UBD Ref: Sunshine Coast - 078 N1 Distance from Property: 1.2km





5 2



Current List Price:\$1,757,524 First List Price: \$1,757,524

Date Listed: 18/12/2023 Days Listed: 92 Days

Listed Price Change:



€ 5

23 SUNSET AVE, BUDERIM 4556



Property Type: House Area: 1,014 m² RPD:

Features:

Current List Price: Offers Over \$1,200,000

First List Price: Selling

Date Listed: 28/12/2023 Days Listed: 82 Days

Listed Price Change: -7.7%

Prepared on 18/03/2024 by Jaz Realty. © Property Data Solutions Pty Ltd 2024 (pricefinder.com.au)

The materials are provided as an information source only. © The State of Queensland (Department of Natural Resources, Mines and Energy) March/2024. Based on or contains data provided by the State of Queensland (Department of Natural Resources, Mines and Energy) 2024. In consideration of the State permitting use of this data you acknowledge and agree that the State gives no warranty in relation to the data (including accuracy, reliability, completeness, currency or suitability) and accepts no liability (including without limitation, liability in negligence) for any loss, damage or costs (including consequential damage) relating to any use of the data. Data must not be used for direct marketing or be used in breach of the privacy laws; more information at www.propertydatacodeofconduct.com.au.



Nearby Comparable Sold Properties

There are 6 sold properties selected within the radius of 500.0m from the focus property. The lowest sale price is \$925,000 and the highest sale price is \$1,700,000 with a median sale price of \$1,155,000. Days listed ranges from 2 to 126 days with the average currently at 72 days for these selected properties.

15 BARNES DR, BUDERIM, QLD 4556



Property Type: House Area: 911 m² Area \$/m2: \$1,262 RPD: L43 RP848362

Features:

UBD Ref: Sunshine Coast - 078 K5 Distance from Property: 514m







Sale Price: \$1,150,000 (Agents Advice - Sale) Sale Date: 27/02/2024 Days to Sell: **122 Days** Last Price: \$1,189,000 Chg %: -3.3% Chg %: -14.5%

First Price: \$1,345,000



28 BARNES DR, BUDERIM, QLD 4556



Property Type: House Area: 701 m² Area \$/m2: \$1.783 RPD: L50 RP848362

UBD Ref: Sunshine Coast - 078 K5 Distance from Property: 458m







Sale Price: \$1,250,000 (Agents Advice - Sale) Sale Date: 19/02/2024 Days to Sell: 2 Days Last Price: UNDER CONTRACT First Price: FOR SALE (Under Offer) Chg %:

Features: BUILD YR: 1999, DOUBLE STOREY, BRICK AND TILE, CONTEMPORARY, ENSUITE, FAMILY/RUMPUS ROOM, STUDY, BUILT IN ROBES, MODERN KITCHEN, AIR CONDITIONED,



8 ANDRIANA DR, BUDERIM, QLD 4556



Property Type: House Area: 874 m² Area \$/m2: \$1.086 RPD: L49 RP865212

UBD Ref: Sunshine Coast - 078 L7 Distance from Property: 387m







Sale Price: \$949,000 (Normal Sale)

Sale Date: 27/11/2023 Days to Sell: 38 Days Last Price: UNDER Chg %: -3.1%

First Price: For Sale (Under Offer) Chg %:

Features: LOWSET, BRICK AND TILE, SOLAR PANELS, ENSUITE, GARAGE, BUILT IN ROBES, MODERN KITCHEN, AIR CONDITIONED, POOL, CLOSE TO SCHOOLS, CLOSE TO



59 COGILL RD, BUDERIM, QLD 4556



Property Type: House Area: 809 m² Area \$/m2: \$1,143 RPD: L1 RP135582

Features:

UBD Ref: Sunshine Coast - 078 N5 Distance from Property: 448m







Sale Price: **\$925,000 (Agents Advice - Sale)** Sale Date: 29/02/2024 Days to Sell: **126 Days**

Last Price: \$895k Chg %: First Price: Contact Agent

Chg %: -2.9%



10 ANDRIANA DR, BUDERIM, QLD 4556



Property Type: House Area: 919 m² Area \$/m2: \$1,262 RPD: L48 RP865212

UBD Ref: Sunshine Coast - 078 L7 Distance from Property: 393m







Sale Price: **\$1,160,000 (Normal Sale)** Sale Date: 24/01/2024 Days to Sell:

Last Price: Chg %: First Price: Chg %:

Features: DECK, STUDY, AIR CONDITIONED, POOL, IMPROVEMENTS: COURTYARD, SECURE PARKING, DISHWASHER, FLOORBOARDS



Prepared on 18/03/2024 by Jaz Realty. © Property Data Solutions Pty Ltd 2024 (pricefinder.com.au)

The materials are provided as an information source only. © The State of Queensland (Department of Natural Resources, Mines and Energy) March/2024. Based on or contains data provided by the State of Queensland (Department of Natural Resources, Mines and Energy) 2024. In consideration of the State permitting use of this data you acknowledge and agree that the State gives no warranty in relation to the data (including accuracy, reliability, completeness, currency or suitability) and accepts no liability (including without limitation, liability in negligence) for any loss, damage or costs (including consequential damage) relating to any use of the data. Data must not be used for direct marketing or be used in breach of the privacy laws; more information at www.propertydatacodeofconduct.com.au.



51 COGILL RD, BUDERIM, QLD 4556



Property Type: House Area: 1,194 m² Area \$/m2: \$1,424 RPD: L5 RP96814

Features:

UBD Ref: Sunshine Coast - 078 N5 Distance from Property: 552m







Sale Price: **\$1,700,000 (Normal Sale)**Sale Date: 18/10/2023 Days to Sell:

Last Price: Chg %: First Price: Chg %:



Prepared on 18/03/2024 by Jaz Realty. © Property Data Solutions Pty Ltd 2024 (pricefinder.com.au)



4 BROWNING BOULEVARD, BUDERIM, QLD 4556



Contact your agent for further information:

Name: Jaz Realty
Mobile: 0448 000 252
Office: Jaz Realty
Office Phone: 07 5476 7384
Email: jaz@jazrealty.com